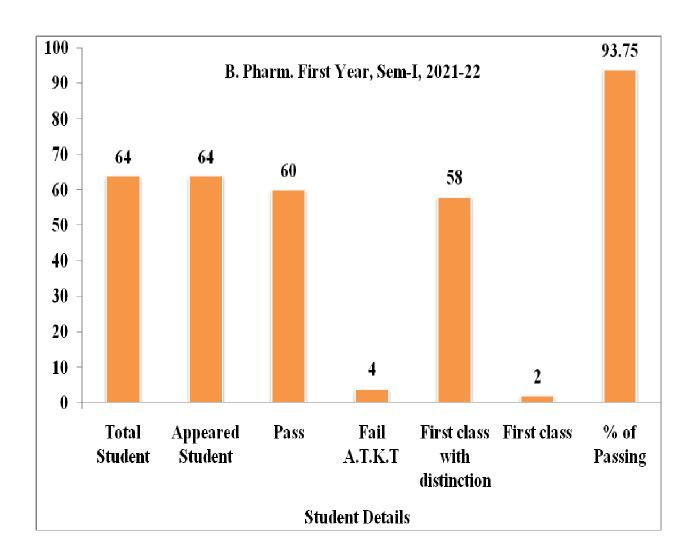
EXAM REPORT: 2021-22

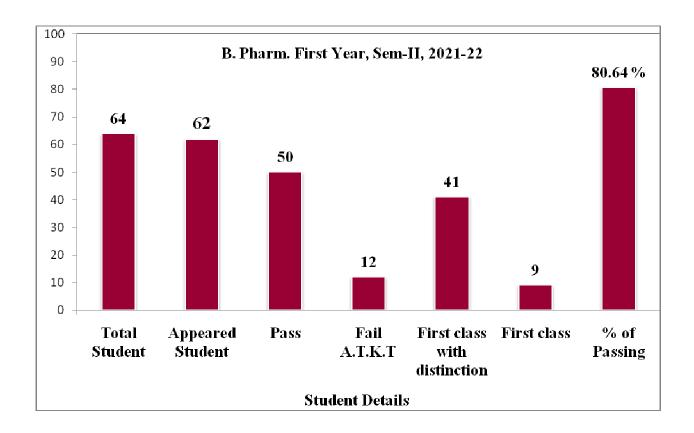
B. Pharm. First Year, (Sem.-I)

Total Student	Appeared Student	Pass	Fail A.T.K.T		First class	Second class	Pass class	% of Passing
64	64	60	04	58	02	00	00	93.75



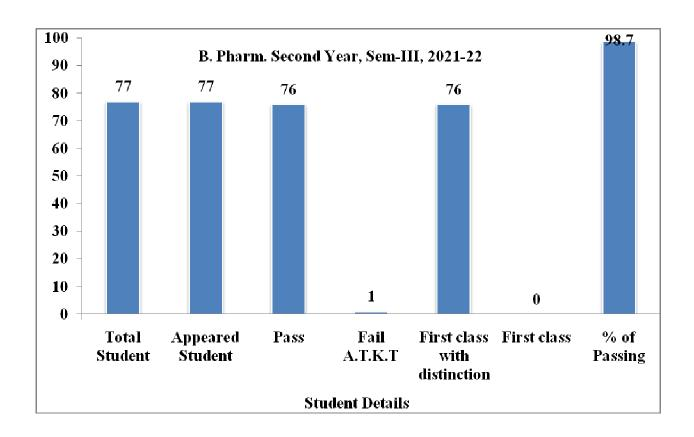
B. Pharm. First Year, (Sem.-II)

Total Student	Appeared Student	Pass	Fail A.T.K.T	First class with distinction	First class	Second class	Pass class	% of Passing
64	62	50	12	41	9	00	00	80.64



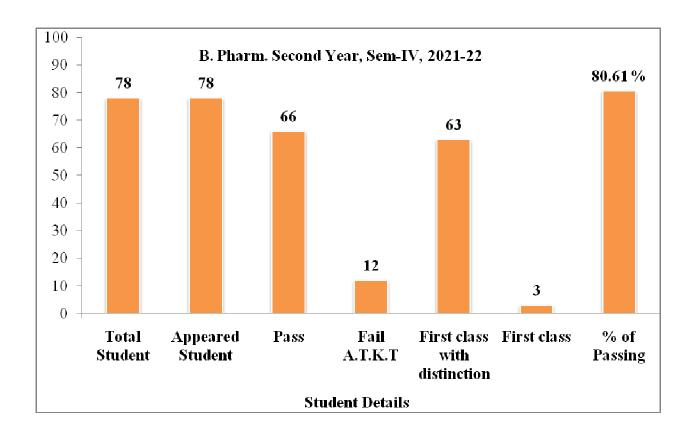
B. Pharm. Second Year (Sem.-III)

Total Student	Appeared Student	Pass	Fail A.T.K.T		First class	Second class	Pass class	% of Passing
77	77	76	01	76	00	00	00	98.70



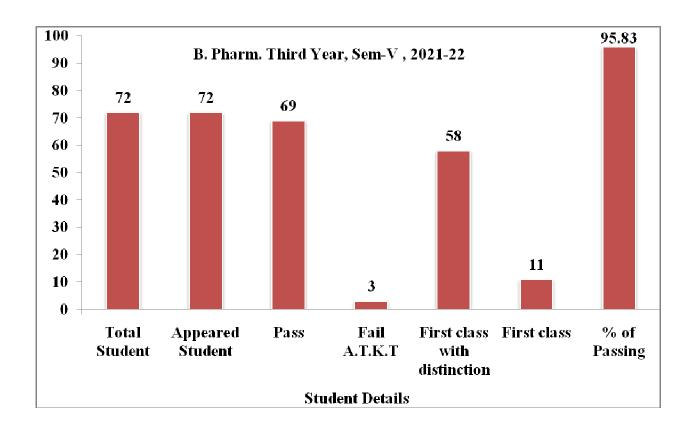
B. Pharm. Second Year (Sem.-IV)

Total Student	Appeared Student	Pass	Fail A.T.K.T	First class with distinction	First class	Second class	Pass class	% of Passing
78	78	66	12	63	03	00	00	84.61



B. Pharm. Third Year (Sem.-V)

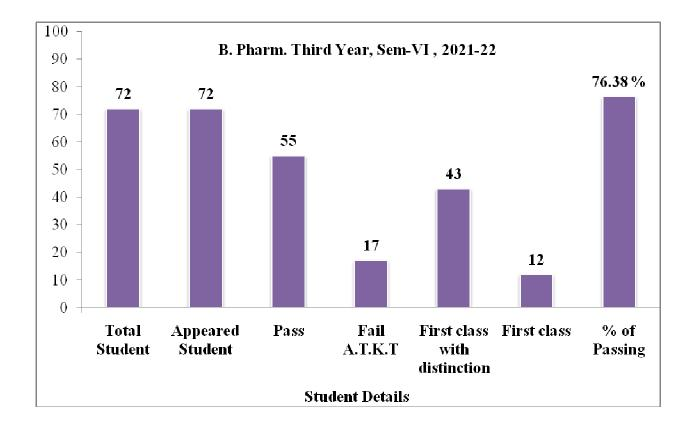
Total Student	Appeared Student	Pass	ATKT	Distinction	First class	Second Class	% of pass student
72	72	69	03	58	11	00	95.83



B. Pharm. Third Year (Sem.-VI)

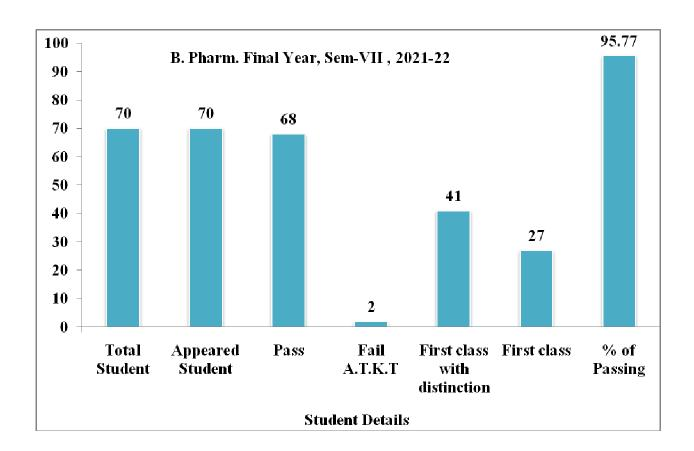
Total Student	Appeared Student	Pass	Fail A.T.K.T	First class with distinction	First class	Second Class	Pass class	% of pass student
72	72	55	17	43	12	00	00	76.38

Direct second year student result pending



B. Pharm. Final Year, (Sem.-VII)

Total Student	Appeared Student	Pass	ATKT	Distinction	First class	Second Class	% of pass student
70	70	68	2	40	27	00	95.77



B. Pharm. Final Year, (Sem.-VIII)

Total Student	Appeared Student	Pass	Fail A.T.K.T	First class with distinction	First class	Second Class	Pass class	% of pass student
70	70	69	01	46	23	00	00	98.57

